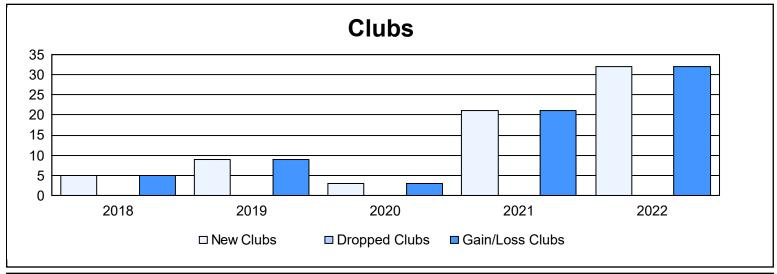
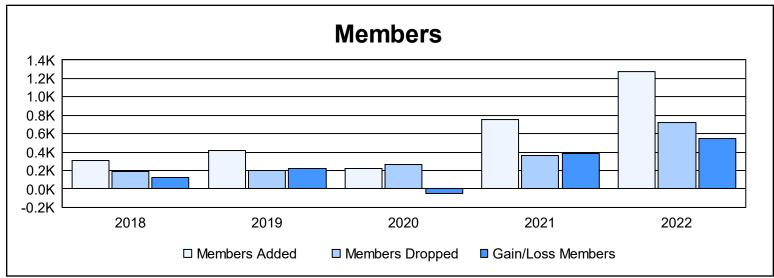
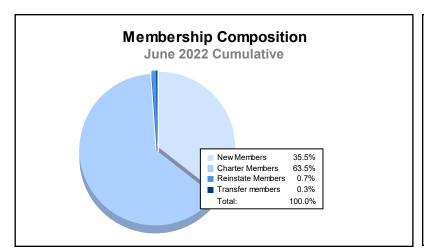
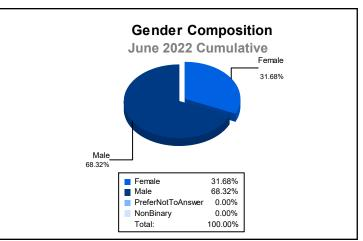
District 325 E As of June 2022 Cumulative

Year	New Clubs	Dropped Clubs	Gain/ Loss Clubs	New Members	Charter Members	Reinstate Members	Transfer Members	Total Member Added	Total Members Dropped	Gain/ Loss Members
2017-2018	5	0	5	183	116	6	0	305	184	121
2018-2019	9	0	9	173	237	9	0	419	201	218
2019-2020	3	0	3	113	96	8	1	218	269	-51
2020-2021	21	0	21	231	507	5	6	749	362	387
2021-2022	32	0	32	453	809	9	4	1,275	725	550
Average	14	0	14	231	353	7	2	593	348	245









MBR0065 Page 2 of 2 4/10/2023 8:13:39AM